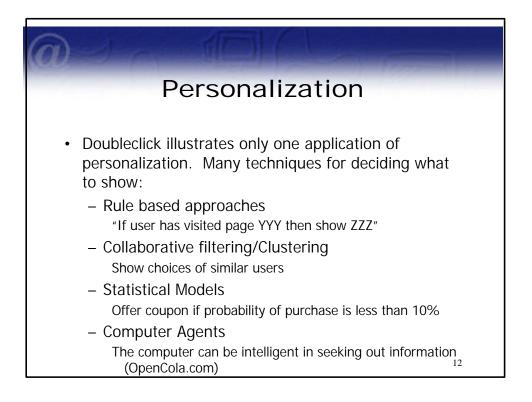


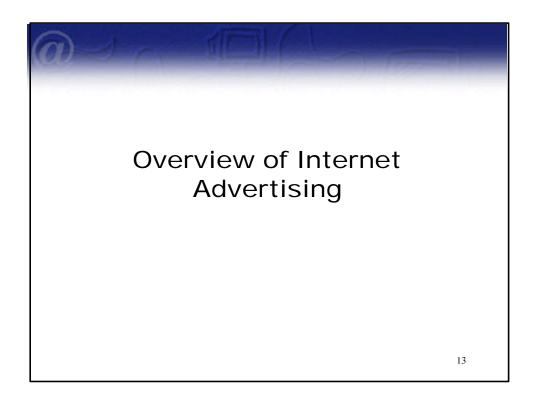


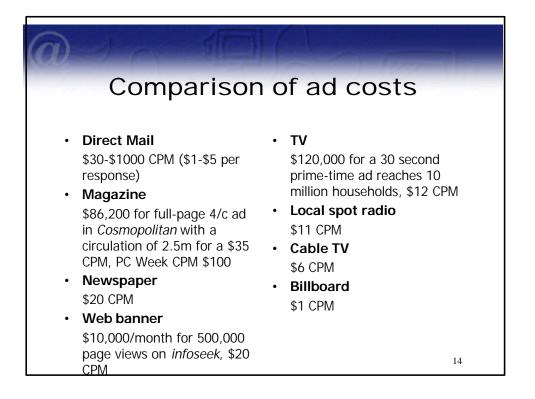
"Online Broke Ad	erage" Banner ds
Contract lowers from the set of t	 If we were to go to each of these search engines and type in "online brokerage" what banner ads would be displayed This service is performed by www.bannerstake.com
	9

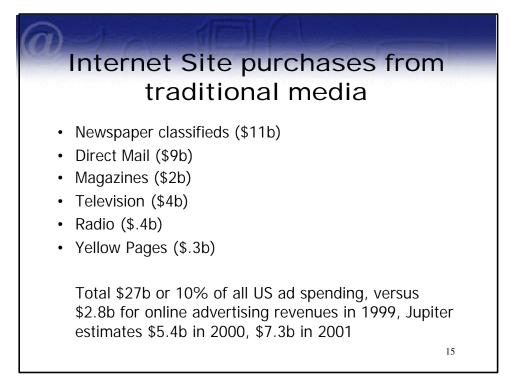


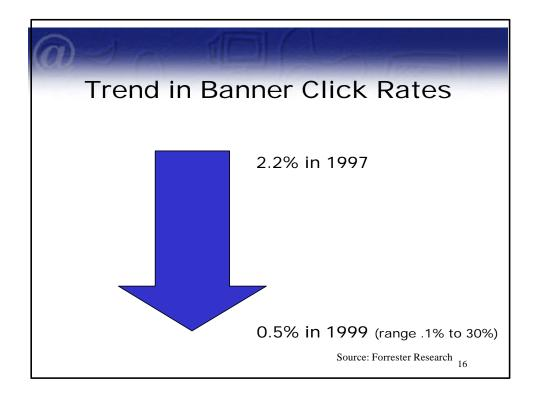
<text></text>	Dela		0		
 Currently 250,000 customers, 70,000 customers, 70,000 trades/day, \$9.95/trade Exposures 550,000 CPM \$885 Cost \$46,750 Cost \$46,750 Cost \$46,750 Conversion Rate 7% New Customers 5.775 Cost/Acquisition \$8.10 LTV 2 	1	s it w	orth it?		
Personal Constant Con	Construction of the second sec	ber Sonah Un Ver wer Auf ver ber Mennel Donkel Tradien by IKEA. 2000 Add 2 Add 2 Add 2 Add 2 Per Housand Keyweed Rate 245 870 320	Customers, trades/day, Exposures CPM Cost Cickthrough Conversion Rate New Customers Cost/Acquisition	70,000 \$9.95/tr	ade

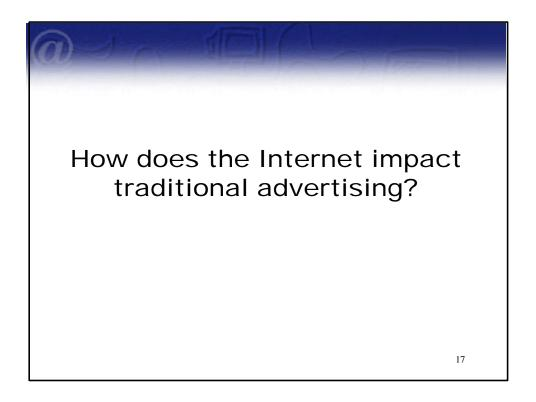





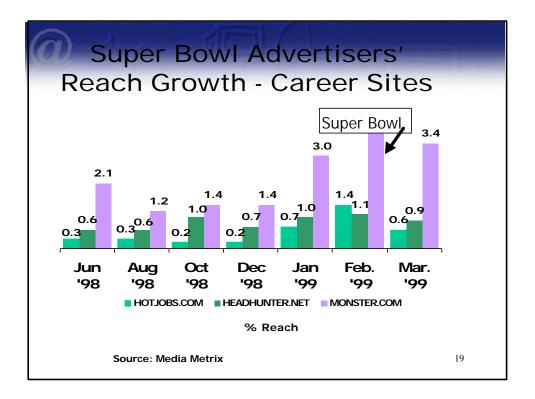








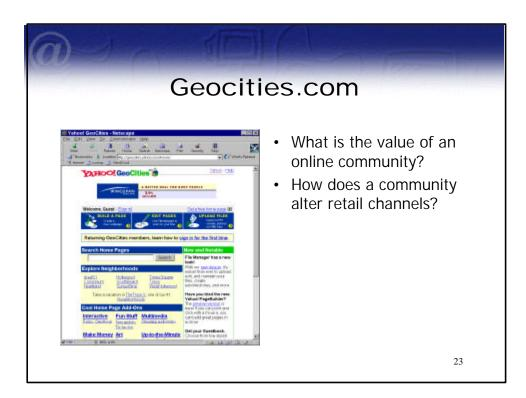


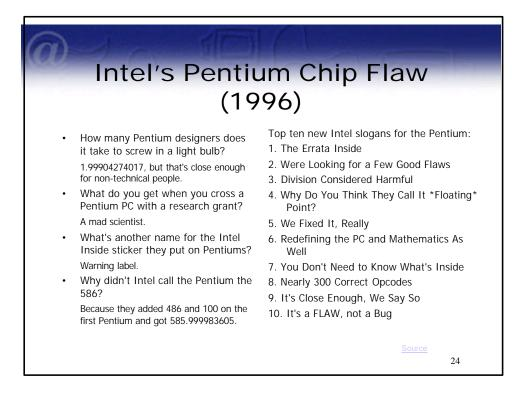





<text><list-item><list-item><list-item><list-item><list-item>

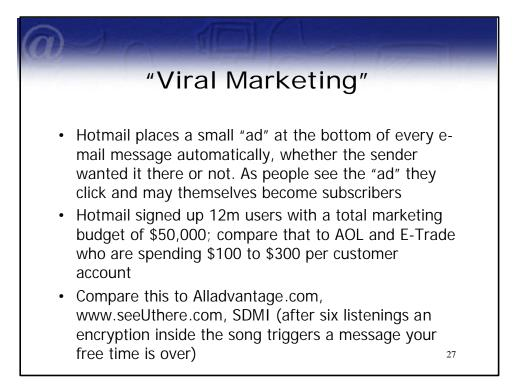


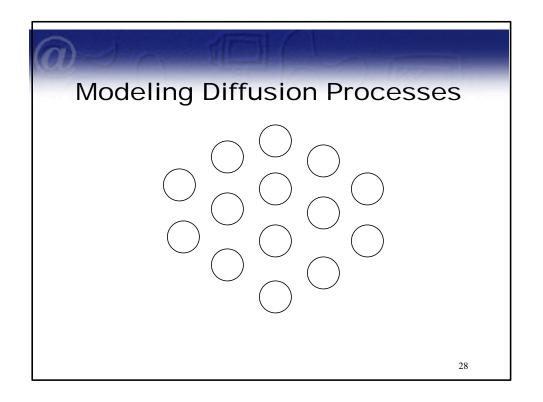


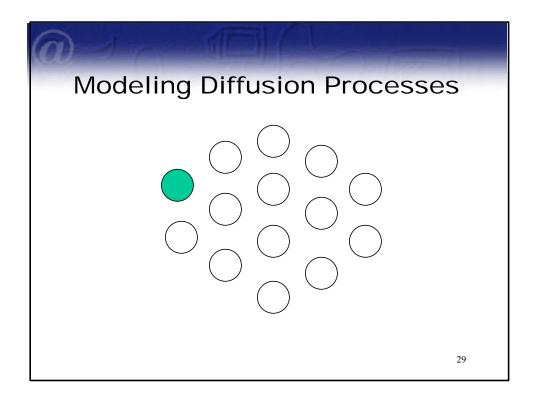


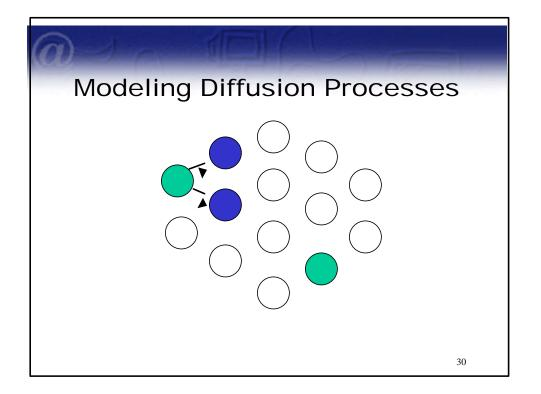


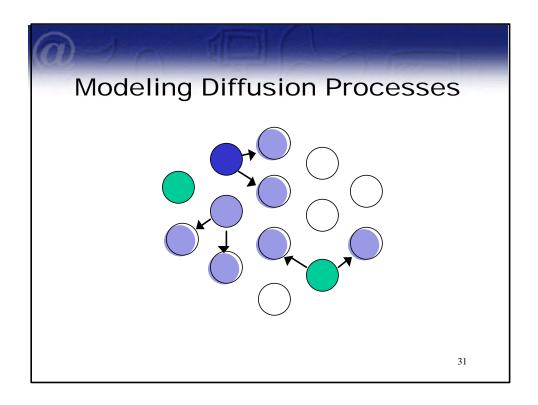


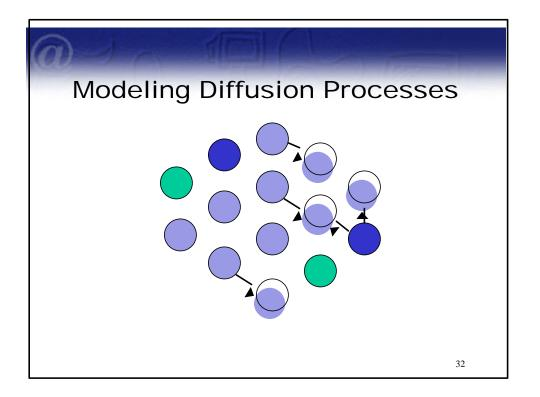


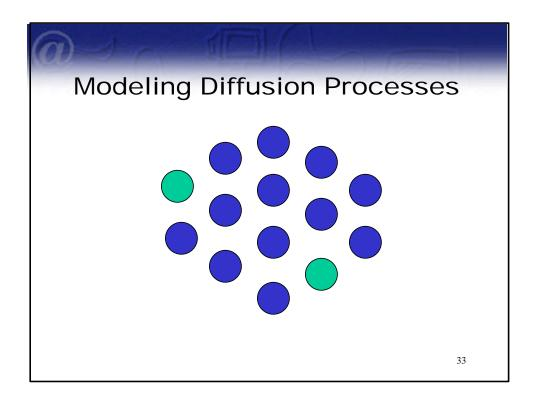


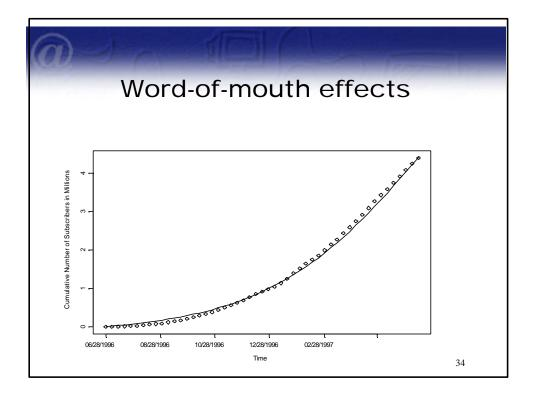


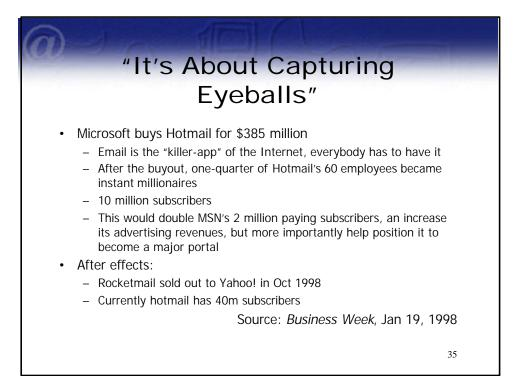




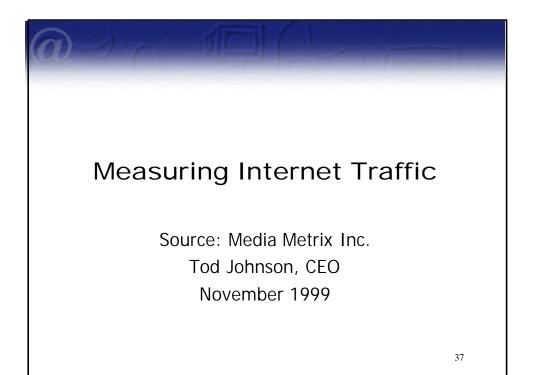







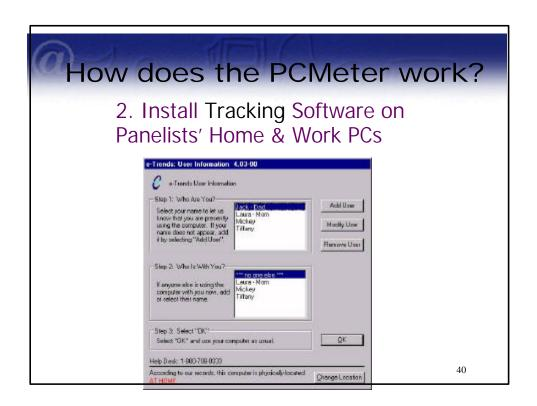




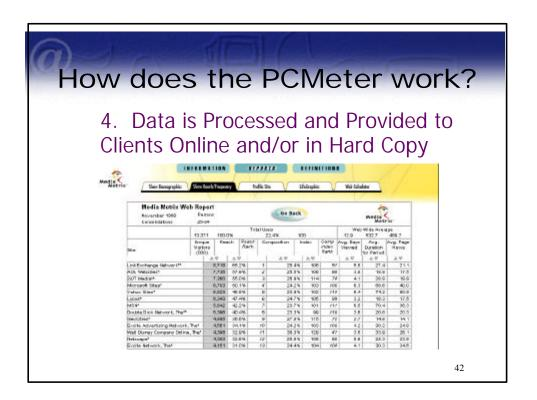






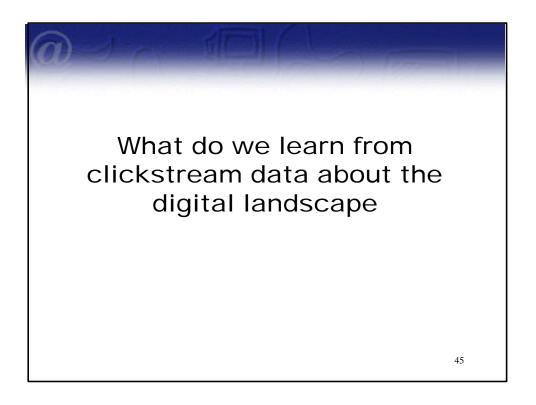


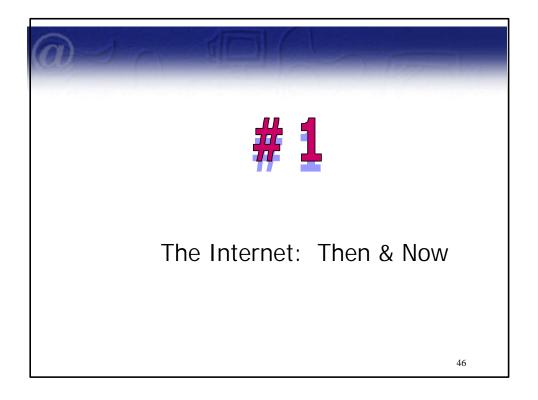
How doe	es the PCMeter work	?
	are Gathers Data On Person eams" As Panelists Use The	
TIME 6:42:07 pm 6:42:54 pm 6:53:12 pm 6:56:44 pm 6:57:25 pm 7:03:56 pm 7:03:56 pm 7:03:58 pm 7:04:58 pm 7:05:00 pm 7:15:24 pm 7:20:45 pm	WEB SITE & PAGE TOM S., Age 3 America Online - Login America Online - Email America Online - Today's Headlines www.cnn.com/news www.cnn.com/news-chicago www.yahoo.com www.yahoo.com/travel/recreation www.yahoo.com/travel/sanFrancisco www.sfgate.com www.sfgate.com/entertainment www.sfgate.com/entertainment/restaurants microsoft word application	39 ⁴¹





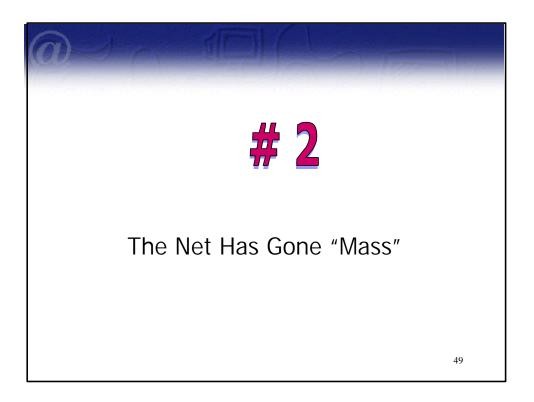


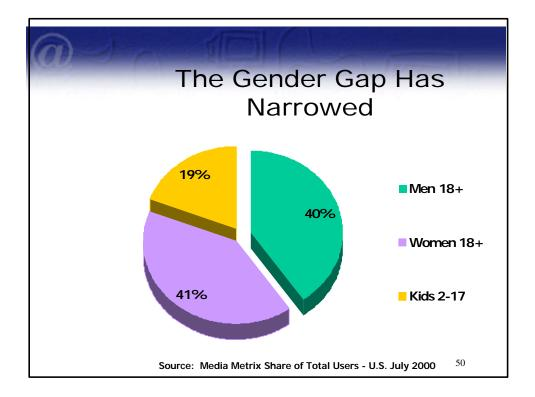


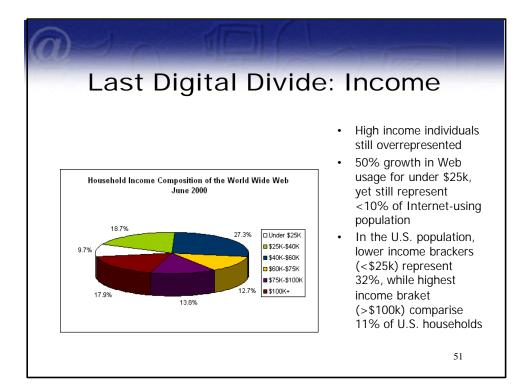


a DA
Top Fifteen WWW Sites
January 1996 AOL.COM WEBCRAWLER.COM NETSCAPE.COM YAHOO.COM INFOSEEK.COM
PRODIGY.COM COMPUSERVE.COM UMICH.EDU PRIMENET.COM WELL.COM
CMU.EDU GNN.COM MCOM.COM MIT.EDU TELEPORT.COM 47

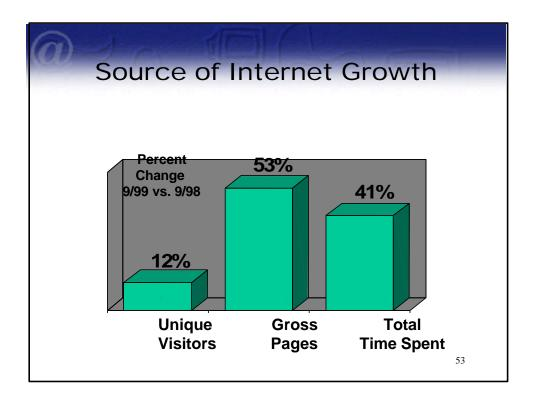


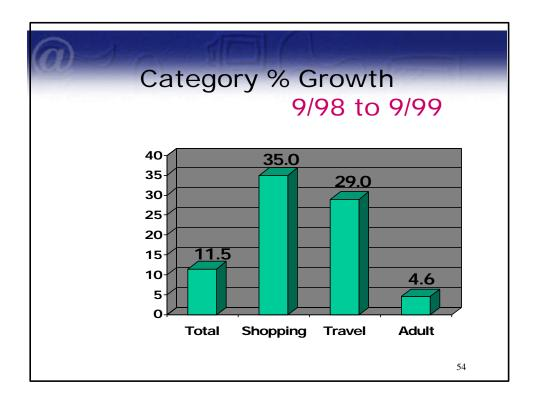


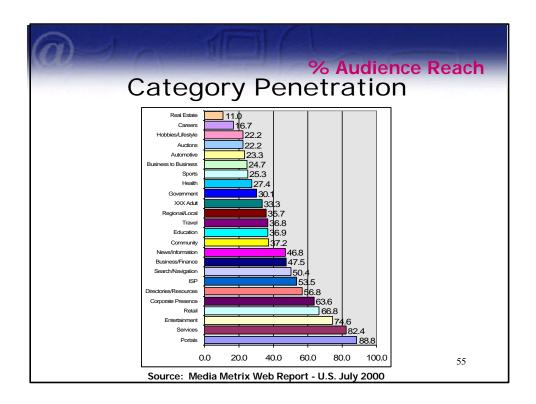










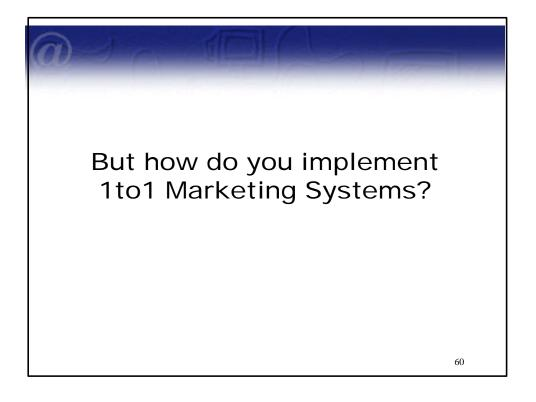


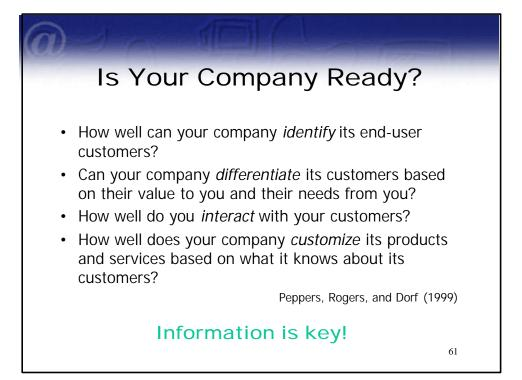


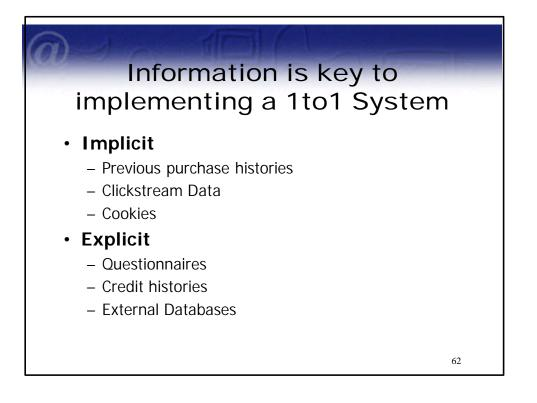


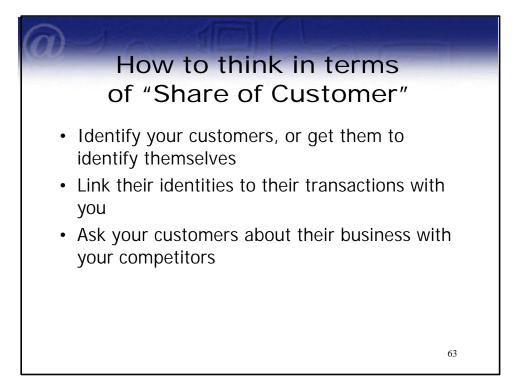


Cons	olidate	ed Land	scape C
C	Global I	Brands	(alphabetical)
FRANCE TOP 25	GERMANY TOP 25	UNITED KINGDOM TOP 25	UNITED STATES TOP 25 About.com
Altavista Search	Altavista Search Amazon	Altavista Search Amazon	Altavista Search Amazon
AOL Services Chez.com Citeweb.net Club-Internet.fr	AOL Services Bahn.hafas.de Comdirect.de Fireball.de	AOL Services BBC.co.uk Demon.co.uk	AOL Services Ebay.com
Free.fr	GMX.de	Excite	Excite
lfrance.com Infonie.fr Libertysurf.fr	Kostenlos.de	Freeserve.net Lineone.net	Go.com Hotbot.com Looksmart.com
	Lycos	Lycos	Lycos
Microsoft Sites Multimania.com Nomade.fr Pagesjaunes.fr	Microsoft Sites Puretec.de 01019Freenet.de	Microsoft Sites	Microsoft Sites
Real.com Voila.fr Wanadoo.fr	Real.com T-Online Services	Ukplus.co.uk Virgin.net	Real.com Snap Services
Xoom	Xoom	Xoom	Xoom 59
Yahoo Sites	Yahoo Sites	Yahoo Sites	Yahoo Sites

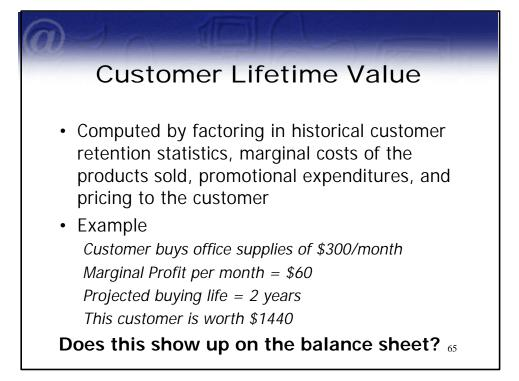






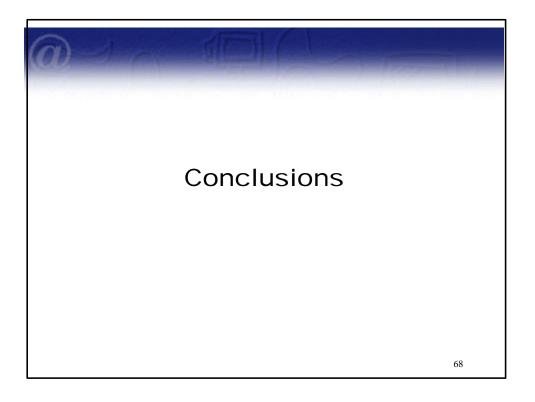


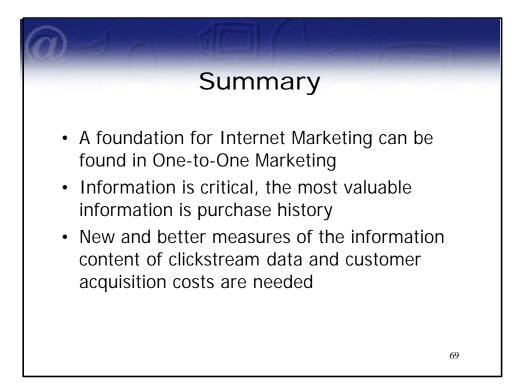
		er Retention thmetic		
		new customer: \$20 urrent customer: \$4		
Acquisition Emphasis		Retention Emphasis		
Acquire 6 customers: Retain 5 customers: <i>Total Cost:</i> <i>Total Customers:</i>	\$120 <u>\$20</u> \$140 11	Acquire 3 customers: Retain 20 customers: <i>Total Cost:</i> <i>Total Customers:</i>	\$60 <u>\$80</u> \$140 23	
				64



<section-header><image/></section-header>		
Numerical Excel Cost transmission Image: Second Seco	0	
Construct Parent Tartie Tartie Tartie A Customer Lifetime Value and Loyalty A B C D B F G A B C D B F G Image: Construct Construl Construct Construct Construct Construct Construct Co	CC	mputing Customer value
Che Cett types treat figured tools (see groups tools)		
Construct Parent Tartie Tartie Tartie A Customer Lifetime Value and Loyalty A B C D B F G A B C D B F G Image: Construct Construl Construct Construct Construct Construct Construct Co		
Image: Set state prover figured lock (set Window (set) Image: Set state (Set of the Window (set) Image: Set state (Set of the Window (set) Image: Set state (Set of the Window (set) Image: Set state (Set of the Window (set) Image: Set state (Set of the Window (set) Image: Set state (Set of the Window (set) Image: Set state (Set of the Window (set) Image: Set state (Set of the Window (set) Image: Set state (Set of the Window (set) Image: Set state (Set of the Window (set) Image: Set state (Set of the Window (set) Image: Set state (Set of the Window (set) Image: Set state (Set of the Window (set) Image: Set state (Set of the Window (set) Image: Set state (Set of the Window (set) Image: Set state (Set of the Window (set) Image: Set state (Set of the Window (set)) Image: Set state (Set of the Window (set) Image: Set state (Set of the Window (set)) Image: Set state (Set of the Window (set) Image: Set state (Set of the Window (set)) Image: Set state (Set of the Window (set) Image: Set state (Set of the Window (set)) Image: Set state (Set of the Window (set) Image: Set state (Set of the Window (set)) Image: Set state (Set of the Window (set)) Image: Set state (Set of the Window (set)) Image: Set state (Set of the Window (set)) Image: Set state (Set of the Window (set)) <t< td=""><td></td><td>X Miensoft Exect - customervalue</td></t<>		X Miensoft Exect - customervalue
N2d + (H = # J = # = # ED & S + 2 J = 3 (# EZ = - S - A - J) A1 # Customer Lifetime Value and Loyalty A B C D E # G 1 Customer Lifetime Value and Loyalty 2		(b) Die Die Verein funde Loch Dele Weder feit auf weit weit weit wie auf (a)
A B C D E F G - 1 Customer Lifetime Value and Loyalty -		
Image: state		
2 3 Loyedy Rete 90.0% 4 Artisest Rate 10.0% 5 Sales Growth 0.0% 6 10.0% 7 Lifetims value 8 5 period 9 10 period 10 Customer Tenure 11 Customer Tenure 12 0 13 1 14 2 2 5.0.00 14 2 2 5.0.00 14 2 3 3 4 10 4 3 5.0.00 73% 5.36.46 5 27.39		the second
3 Loyeity Parte 90.0% 4 Miterial Rate 10.0% 5 Salos Growth 0.0% 6 Internat Rate 10.0% 7 Lifetime value 10 8 5 period \$ 92.50 9 10 period \$ 144.76 10 Customer Tenure Profit 11 Customer Tenure Profit 12 0 \$ (50.00) 100% \$ (50.00) 13 1 \$ 60.00 \$ 40.91 14 2 \$ 0.00 \$ 33.47 15 * W Cheent / Grade / Grade / Grade / Grade / Miter \$ 27.39 * * W Cheent / Grade / Grade / Grade / Miter \$ 3.8, 50.00 \$ 73% \$ 3.646 \$ \$ 27.39		
4 Anterest Rate 10.0% 5 Saled Growth 0.0% 6		
6 Lfelime value 8 5 period \$ 92.50 9 10 period \$ 144.76 10 11 Customer Tenure Profit 12 0 \$ (50.00) 100% 13 1 \$ 50.00 90% 14 2 \$ 50.00 81% \$ 40.50 14 2 \$ 50.00 73% \$ 36.45 \$ 27.39 15 ************************************		
7 Lfelime value 6 5 period \$ 92.50 9 10 period \$ 14.75 10 11 Customer Tenure 11 Customer Tenure Profit 12 0 \$ (50.00) 100% \$ (50.00) 13 1 \$ 50.00 90% \$ 40.00 \$ (0.00) 14 2 \$ 50.00 81% \$ 40.50 \$ 33.47 15 - 3 \$ 5.00.00 73% \$ 36.45 \$ \$ 27.39 16 - - - 15 - - - 16 2 \$ 50.00 73% \$ 36.45 \$ \$ 27.39 + 17 Ready - +		5 Salos Growth 0.0%
7 Lifetime value 8 5 period \$ 92.50 9 10 period \$ 144.75 10 11 Customer Tenure Profit 12 0 \$ 160.00) 100% 13 1 \$ 500.00 100% 14 2 \$ 500.00 81% \$ 45.00 \$ 3.4.7 15		
Speriod \$ 92.50 9 10 period \$ 144.75 10 Customer Tenure Profit Retention E[Profit] NPV 11 Customer Tenure Profit Retention E[Profit] NPV 12 0 \$ (50.00) 100% \$ (50.00) \$ (60.00) 13 1 \$ 50.00 30% \$ 4.00 \$ 3.47 14 2 \$ 50.00 81% \$ 4.05 \$ 3.47 15 ************************************		
S 10 period \$ 14.76 10 11 Customer Tenure Profit Retention E[Profit] NPV 12 0 \$ (50.00) 100%. \$ (50.00) \$ (50.00) 100%. 13 1 \$ 00.00 30%. \$ 40.91 14 2 \$ 50.00 \$ 13.47 14 2 \$ 50.00 81%. \$ 0.05 \$ 3.47 15 14 3.5 \$ 50.00 7.3%. \$ 36.45 \$ 27.39 15 14 3.5 \$ 10.00 7.3%. \$ 36.45 \$ 27.39 15 14 \$ 20.00 \$ 3.5.00 \$ 3.5.00 \$ 3.5.00 \$ 3.5.00		
11 Customer Tenure Profit Retention E(Profit) NPV 12 0 \$ (50.00) 100% \$ (50.00) 100% \$ (50.00) 13 1 \$ 50.00 90% \$ 45.00 \$ 40.91 14 2 \$ 50.00 81% \$ 40.50 \$ 33.47 15		
11 Customer Tenure Profit Retention E[Profit] NPV 12 0 \$ (50.00) 100% \$ (50.00) 100% \$ (50.00) 13 1 \$ 50.00 30% \$ 40.01 \$ 40.91 14 2 \$ 50.00 81% \$ 40.50 \$ 33.47 15 , n/ Samit /		10
12 0 \$ (50.00) 100% \$ (50.00) \$ (50.00) \$ (50.00) 13 1 \$ 60.00 30% \$ 45.00 \$ 40.91 14 2 \$ 50.00 81% \$ \$ 40.50 \$ 3.47 15 1 \$ 50.00 81% \$ \$ 0.50 \$ 3.47 15 1 \$ 50.00 73% \$ 36.46 \$ 27.39 Ready		
13 1 \$ 50.00 90% \$ 45.00 \$ 40.91 14 2 \$ 50.00 81% \$ 40.50 \$ 33.47 15 * * * * * **************************		
14 2 \$ 50.00 81% \$ 40.50 \$ 33.47 15 3 \$ 60.00 73% \$ 36.45 \$ 27.39 Ready		
15 4 • • • • • Genetit /		
Ready		15 3 5 50 00 73% 5 36 45 5 27 39
66		
		Ready







$\bigcirc \checkmark \bigcirc$	
A rese	arch conjecture
so than demog	stories are valuable, even more graphics. A lesson from scanner e value of information
Profit Index	Information
100	No information
110	Demographics
150	Last Purchase
250	Complete Purchase History+Demo
	70